



"In The Name of Allah The Most Gracious
The Most Merciful"

Class Instructions Quick Start Guide

www.ArabicInEnglish.com
http://www.ArabicInEnglish.com/Arabicalphabet/
www.ChatIslam.com
www.ShareIslam.com
P.O. Box 3432 - Dublin, Ohio 43016 USA

Please Read This File Carefully, Hopefully It Will Answer All Your Questions



Levels of Free Arabic Online Classes http://arabicinenglish.com/arabicalphabet/

<u>Date</u>: Classes Start on 19th & 20th November 2016

Outlines

Course Scope: For Who?	Pg. <u>4</u>
General Information	Pg. <u>5</u>
ArabicInEnglish Team & Resources	Pg. <u>6</u>
How to Choose your Level?	Pg. <u>7</u>
Class Schedule	Pg. <u>9</u>
Time Zone Calculation	Pg. <u>10</u>
Preparation for Class: Downloadable Curriculum/Required Software	Pg. <u>13</u> -14
Where & How to Attend the Online Class?	Pg. <u>16</u> -19
What to Bring?	Pg. <u>20</u>
Class Rules	Pg.21



Course Scope: For Who?

<u>For:</u>

"Arabic In English"
courses are for those
Interested in learning
Qur'anic or Classic Arabic
to improve your
understanding of the
Holly Qur'an and the
traditional Islamic text.

Not For:

- Learning spoken Arabic.
- Learning recitation rules of the Qur'an "Tajweed".
- * Learning general information about Islam.
- Advanced levels students unless you are interested to teach Arabic.

General Information

- Course Price: Absolutely Free (No Hidden Costs).
- Course Duration: 6-8 weeks according to the level.
- Rate of classes: Once weekly.
- Duration of each class: One or One and a half hours according to the teacher.
- * Arabic Language Course Levels Offered:
 - * Level Zero -0: Beginners Learn More
 - * Level One -1: Intermediate Learn More
 - * Level Two -2: Above Intermediate Learn More
 - * Level Three -3: Advance Learn More

Arabic In English Team & Resources

Current Teaching Team:

Volunteer Teachers Background:	☐ Technical Assistance: <u>contact@shareislam.com</u>
☐ <u>Sister Aliaa</u> : Teacher	☐ <u>Sister Ana</u> : Registration Coordinator
☐ <u>Sister Mervat</u> : Teacher	☐ <u>Sister Amal</u> : Teacher – Project Coordinator
☐ <u>Sister Afroze</u> : Teacher	☐ Brother Ghassan: Teacher
☐ <u>Sister Ameenah</u> : Teacher	☐ Brother Tamam: Teacher

Either volunteer native Arabic speakers or teachers with proper training. All teachers carry Masters or Ph.D. degrees or equivalent qualifications, in addition to Arabic language teachers & linguists.

References:

- * PowerPoint slides were designed by team members.
- * Dr.Muhammad.I.Surty "Towards Understanding Qur'anic Arabic" QAF Book Publication 2002.
- Dr. Muhammad Ratib An-Nabulsi, Encyclopedia for Islamic Sciences Publications 2007, website:
- * Level One & Level Two & Level Three: Books, worksheets and posters are obtained from Understand-Quran Academy website: http://www.understande
- * Arabic grammatical material was obtained from:"القواعد الأساسية في النحو و الصرف"; A High School Level Arabic grammar book issued By: Egyptian Ministry of Education in 1991. Addition to فواعد By: Saudi Arabian Ministry of Education in 2008.
- * The Collection of An-Nawawi 40 Hadith-Prophets's Tradition.

1) "Choose Your Class Level FIRST"

FAQ: What is the difference between (Level Zero) or (Level One) or (Level Two) or (Level Three)?

Level Zero "Beginners"

Objective: To teach the Arabic Alphabet, difficult phonetics beside the transliteration to help you compose simple Arabic words, as well as few introductory information of Arabic grammar.

Eligibility: If you are a real beginner i.e. you do not know Arabic alphabet at all, or you know some of the alphabet but you can not read and write simple words.

Level One "Intermediate"

Objective: To teach general skills to help you in translating the verses of the Qur'an using models of short "suras" (Qur'anic chapters). In addition to a focus on the basic / essential grammatical rules & analyses for the Arabic learner's everyday application.

Eligibility: If you know how to read Arabic (moderate-excellent) but you do not understand the Qur'anic verses.

Level Two "Above Intermediate"

Objective: To teach Grammatical notes which are chosen according to Arabic sounds & root words. In addition to conjugation of verbs and simple application for each subject to help the learner understand meanings well & gain enough experience to pronounce words more accurately.

Teacher's Recommendation:

Before beginning Level 2, quickly skim through previous **Level 1**, course material to refresh your memory, (Download links found in <u>Slide No.13</u> of this presentation).

Eligibility: For those who finished Level 1, or those with good grammatical knowledge also can write & read to some extend the meanings of Qur'anic Verses and Hadiths.

Level Three "Advance"

Objective: To teach advance
Arabic grammar and advance
Qur'an translation skills.
Additional focus is put on
reading segments, to train how
to interact with the Holly
Qur'an and the Hadiths
(teachings of Prophet
Mohammad Peace Be Upon
Him). Moreover, reading
segments have been selected
to utilize appropriate verbs and
vocabularies to help the
learner understand Islamic
teachings well.

<u>Eligibility</u>: For those interested in excelling their Arabic grammar and reading skills.

Hummm, So what if I'm not sure which Arabic Level do I need to join?

How about checking/downloading samples of course material for all levels (Level 0 – Level 1 – Level 2 – Level 3) found in Slide Number 13 of this presentation, to help me determine where I fit!



2) Choose the class that suits your level & time then send an e-mail to: arabicalphabet@gmail.com to confirm your registration in that particular class & receive class password.

Level Zero:

Beginners
1 Class Option

Level One:

Intermediate
1 Class Option

Level Two:

Above Intermediate
1 Class Option

Level Three:

Advance

Sundays at:

10:00am – 11:30am USA/Eastern.

Teacher: Sis. Ameenah.

ameenah.ldu@gmail.com

Saturdays at:

11:00am – 12:30pm/noon USA/Eastern.

Teacher Br. Tamam.

<u>altamam@gmail.com</u>

Saturdays at:

8:00am – 9:30am USA/Eastern.

Teacher: Sis. Mervat.

voti2004@yahoo.com

On demand for serious students ONLY. If a minimum of 3 students are interested to subscribe please email:

arabicalphabet@gmail.com

Required Steps

Now please send an email to: arabicalphabet@gmail.com
To confirm registration to the level & time you'll attend the class & receive the classroom password.

We would highly appreciate titling your e-mails:

"Arabic Class Registration Confirmation"



<u>FAQ</u>: How do I calculate the USA/Eastern class time to my own time zone?

Please go to this website:

http://www.timezoneconverter.com/cgi-bin/tzc.tzc

- Choose <u>US/Eastern</u> from the upper list and choose your country zone in the lower list. This way, you will know what is the difference between your own time and the Eastern time zone.
- 2. Then, you should add/subtract this difference to/from the time of the classes identified before.

Or Visit:

http://www.timeanddate.com/

New Class



If you have a visual impairment or you know someone who is visually impaired please contact Brother Ali at: alish54@gmail.com to join the upcoming new class.

Preparation For The Class

Must-Read Information

1-Download Course Material

Level Zero

Beginner Students:

Please download & save all Level Zero -0-downloadable material:

- ■Worksheets.
- □19 Class presentations.

From this link:

http://arabicinenglish. com/arabicalphabet/ LevelO_subpage.html

Level One

Intermediate Students:

Please download & save all Level One -1downloadable material:

- □Textbook.
- ■Workbook.
- □10 Class presentations.

From this link:

http://arabicinenglish.com/ arabicalphabet/Level1 sub page.html

Level Two

Above Intermediate Students:

Please download & save all Level Two -2-downloadable material:

- □Textbook.
- ■Workbook.
- ■8 Class presentations.

From this link:

http://arabicinenglish.c om/arabicalphabet/Le vel2 subpage.html

Level Three

Advance Students:

Please download & save all Level Three -3-downloadable material:

- □Textbook.
- ■Workbook.
- ☐7 Class presentations.

From this link:

http://arabicinenglish. com/arabicalphabet/ Level3_subpage.html



In summary all our 4
Arabic levels material can
be downloaded from:

2-Download programs that will allow you to view Classroom & Course Material

- a) To be able to load the Classroom, you should have (Adobe Flash Player). You can download it free from:

 http://get.adobe.com/flashplayer/
- To be able to view Slides for all levels, you should have (Microsoft PowerPoint) software. If you don't, you can download PowerPoint Viewer, free from Microsoft website at:

http://www.microsoft.com/downloads/en/details.aspx?FamilyID=cb9bf144-1076-4615-9951-294eeb832823

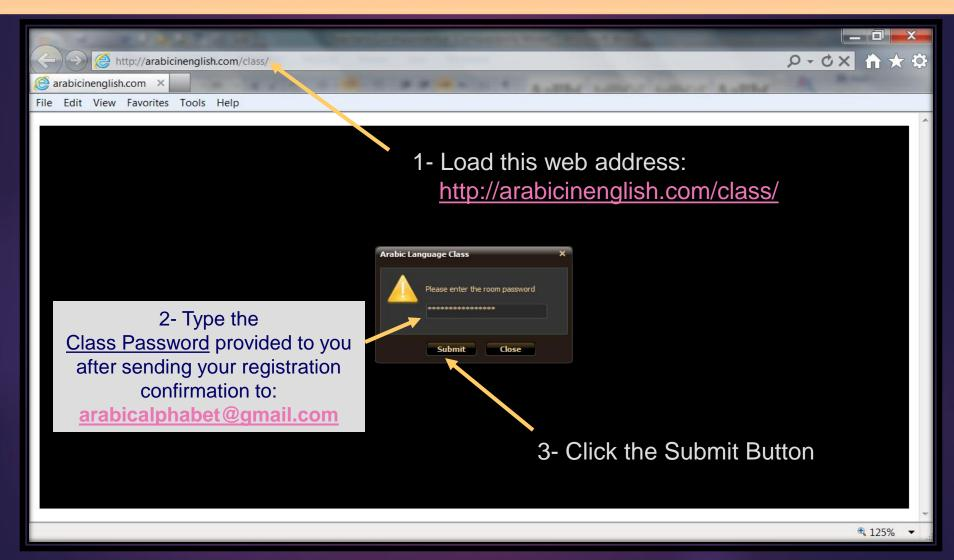
c) To be able to view Textbooks & Workbooks for all levels, you need (Adobe Acrobat Reader). You can download it free at: http://get.adobe.com/reader/

Where & How To Attend The Class?

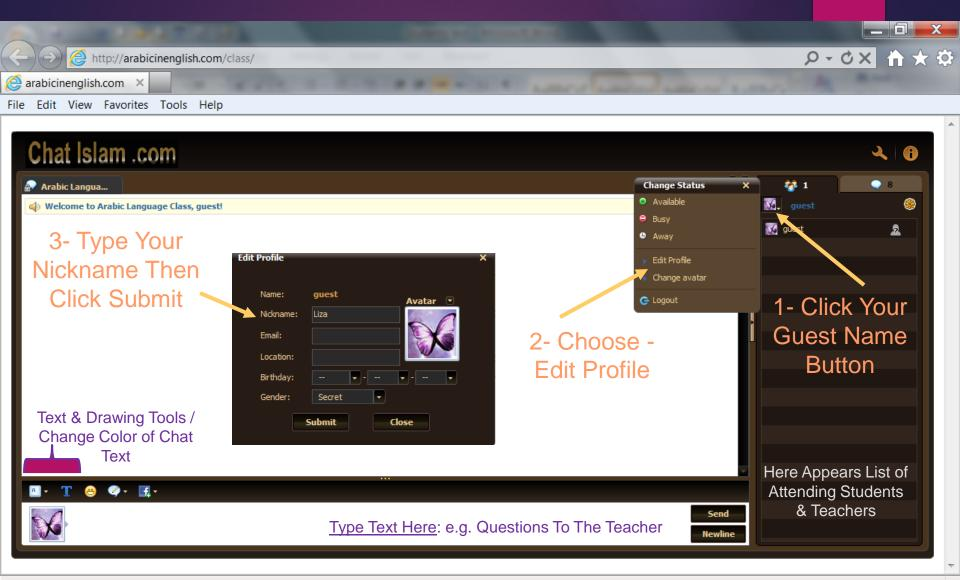
Quick Start Demo

FAQ: Where is the Class Held?

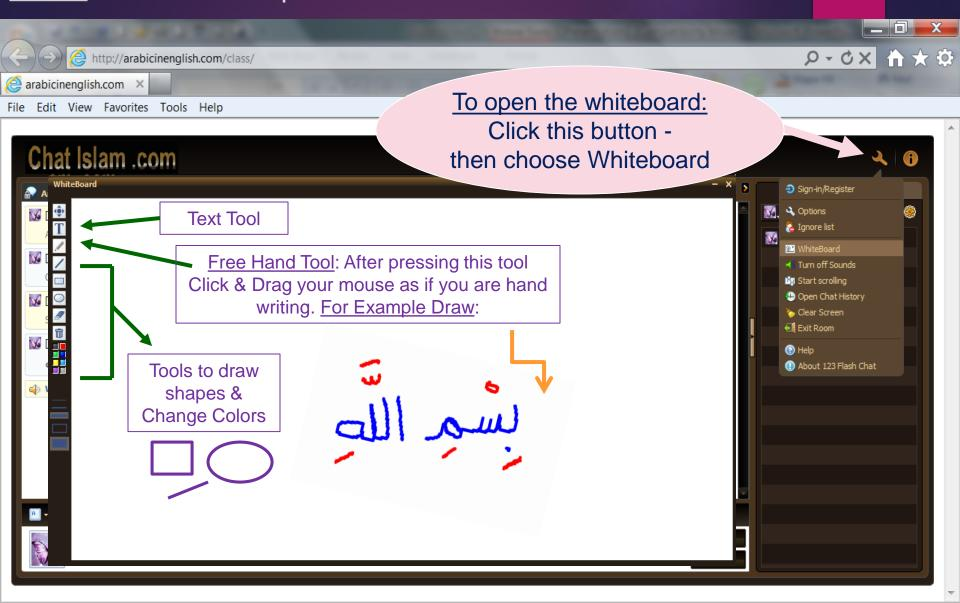
Answer: http://arabicinenglish.com/class/



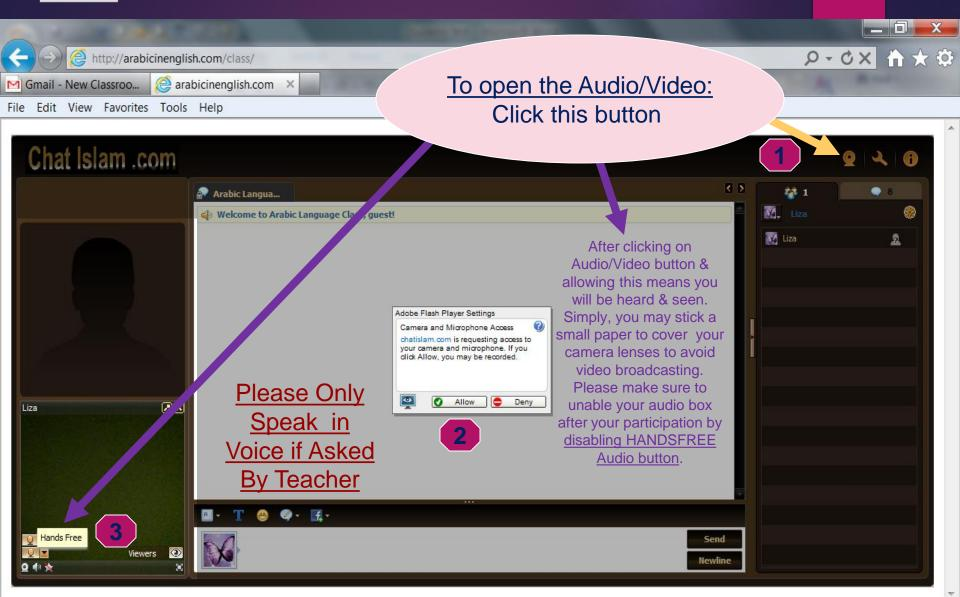
FAQ: How do I use the online class room?



FAQ: How to Open/Use the Whiteboard?



FAQ: How to Use Audio/Video Features?



What To Bring To Class?

- 1. You should have a microphone and headphones ready and working before joining the classes.
- 2. Bring a notebook and a pen.
- Have the course material downloaded & ready to open: (PowerPoint Presentations or Adobe PDF files), according to your level. Download details mentioned in <u>Slide number 13</u>.
- 4. Any addition questions you might have, are answered in our FAQ section found in: http://arabicinenglish.com/arabicalphabet/FAQ_subpage.html

Class Rules

- * Attending all classes is extremely important. If you are absent for more than 3 classes without excuse (sent to the teacher), your IP will be blocked so you won't be able to attend for the next 2 courses.
- * Please <u>check the room and all the educational material this</u> week to make sure everything is working fine.
- Come on time to the class, so you do not interrupt the session for other students.
- Please choose your real name or short nick name that can be easily recognized by the teacher. You should use the same name in all classes.
- * Please do not use your audio to speak unless invited by the teacher. When you are invited then put your headphones on so you do not cause background noise for others.

May Almighty Allah Reward You For Your Intention and
Benefit You And Others Around You
By The Information You've Learnt Here

Also May Allah Accept from Those Who Helped to Organize These Courses, Ameen.

ArabicInEnglish.com Team

Registrations & Questions:

Administrative Support:

Technical Assistance:

arabicalphabet@gmail.com

arabicalphabet@gmail.com

contact@shareislam.com

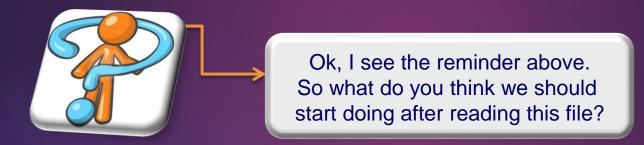


Thank You

Reminder

Curriculum Material Link: http://arabicinenglish.com/arabicalphabet/Index.html

Class Link: http://arabicinenglish.com/class/



Personally, I believe we should now start by dropping an email titled "Arabic Class Registration Confirmation" to:

arabicalphabet@gmail.com

To receive the classroom password & confirm our Registration / Level / Timing found in Slide No. 9.

"See you in class, In shaa Allah"

